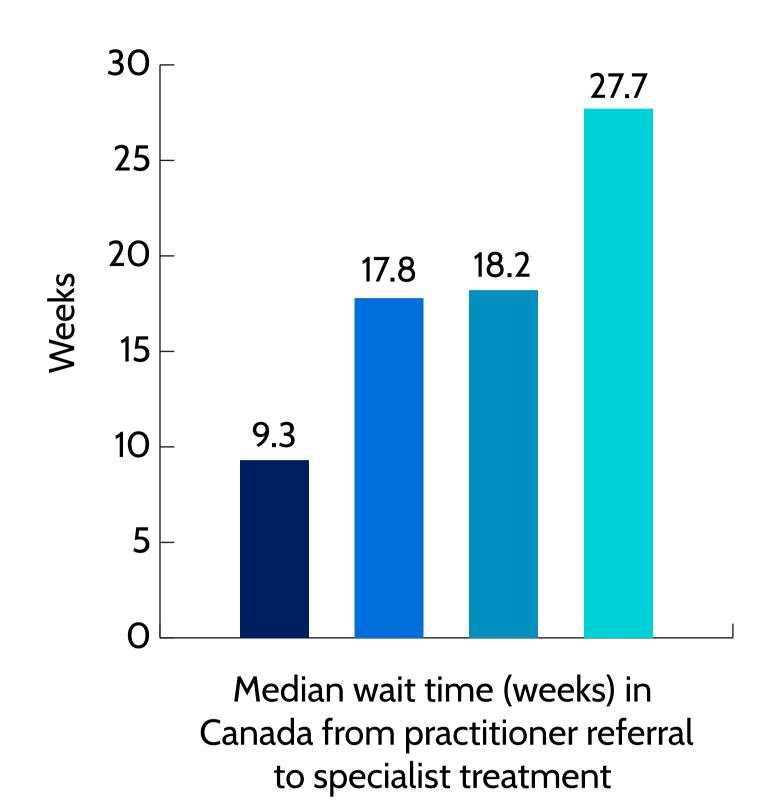


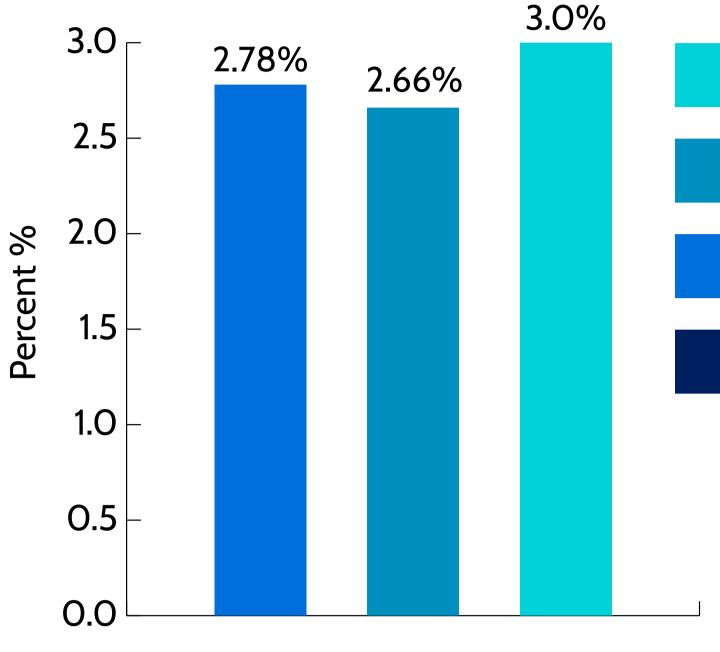
# 2023 Wait times for health care in Canada Comparing the last three decades

This year, we're taking a look at the past **30 years** of health care wait times in Canada. The percentage of Canadians waiting for treatment has remained steady, yet the number of weeks waited has increased, leading to the conclusion that there are less specialists per capita than 20 years ago, or that the Canadian population is slowly becoming less healthy, or both.

Median wait times and percentage of Canadians waiting 1993, 2003, 2013, and 2023 comparison

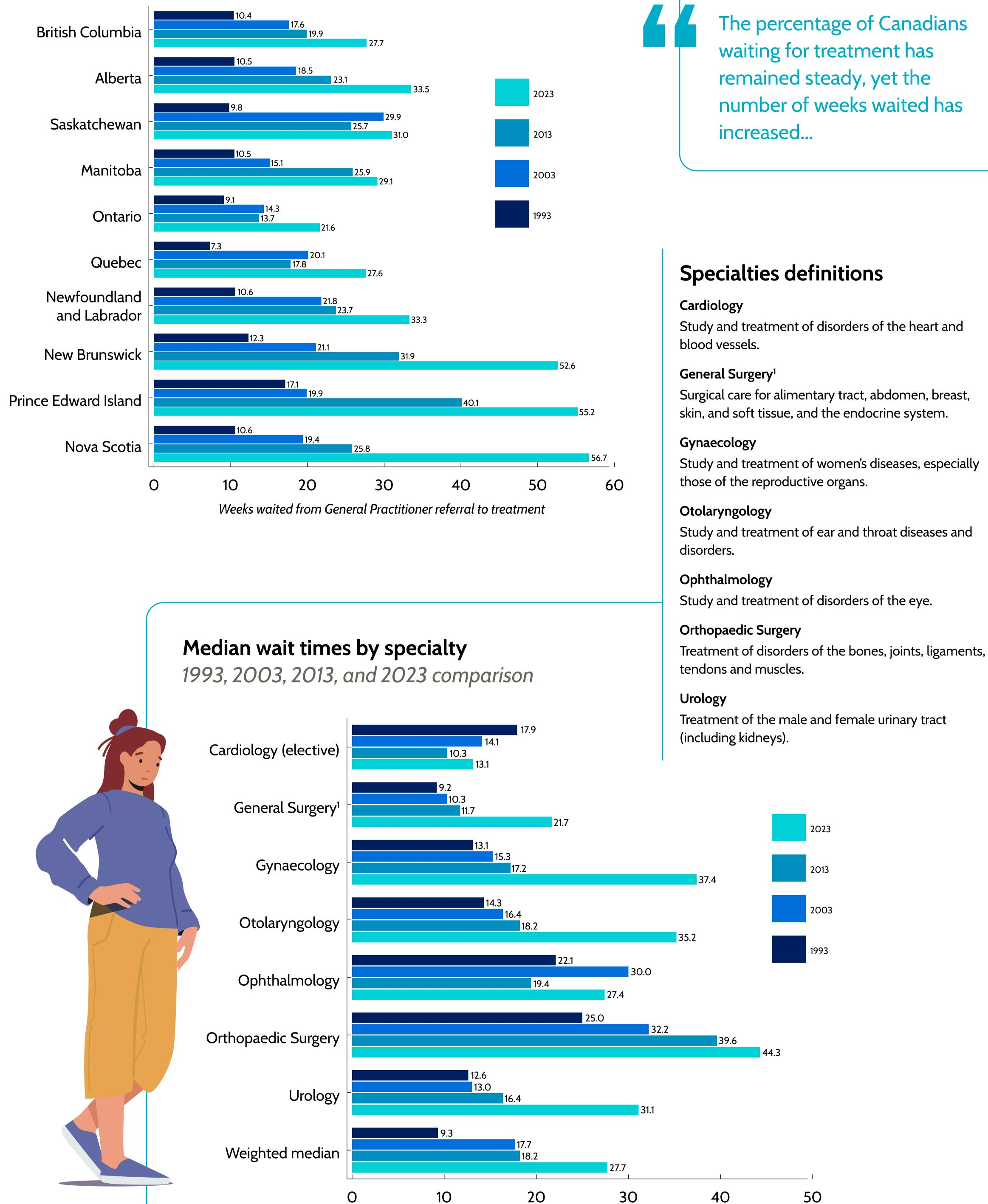






Percentage of Canadians waiting for treatment 1993 data not available

# Median wait times by Province 1993, 2003, 2013, and 2023 comparison



2023

2013

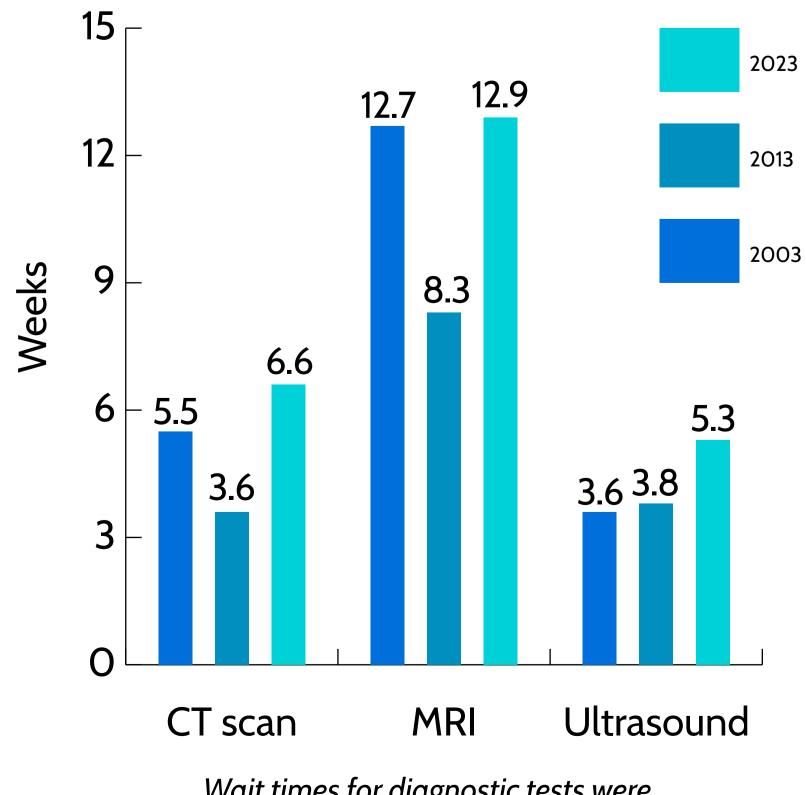
2003

1993

Weeks waited from General Practitioner referral to treatment

# Diagnostic tests – median wait times for all of Canada

2003, 2013, and 2023 comparison



Wait times for diagnostic tests were not surveyed in 1993.

### Need a CT scan?

In Nova Scotia you'll be waiting 14 weeks (about three months) to receive a CT scan compared to **Quebec**, where you'll only be waiting four weeks.

### Need an MRI?

Nova Scotians also wait the longest for an MRI at 25 weeks (about five and a half months), compared to the 10 weeks (about two and a half months) patients wait in **Ontario and Quebec**.

## References

Data is derived from Waiting Your Turn reports from the Fraser Institute. Waiting Your Turn: Wait Times for Health Care in Canada, 2023 Report | Fraser Institute Waiting Your Turn: Wait Times for Health Care in Canada, 2013 Report | Fraser Institute

Waiting Your Turn: Hospital Waiting Lists in Canada (13th edition) | Fraser Institute Waiting Your Turn: Hospital Waiting Lists in Canada (4th edition) | Fraser Institute <sup>1</sup>Canadian Association of General Surgeons – What is a General Surgeon?

2024-02-29

